

Fuel Supply Update

Brian J Fitzpatrick
Principal Fuel Supply Strategist
Operating Committee
March 9, 2023

www.pjm.com | Public PJM©2023



Coal

- Inventories up
- Production up
- Demand down
- Prices trending down

Natural Gas

- Production up
- Storage inventory well above average
- Demand down
- Low prices

Oil

- Distillate and Residual regional and generator on site inventories rising
- Regional demand low
- Price down



Production

Year to date
 Appalachian
 production
 approximately
 equal to YTD
 2022 volumes

Transportation

 No major issues currently identified

Prices

- Appalachian spot prices dropping steadily over last six months
- Coal price remains higher than natural gas

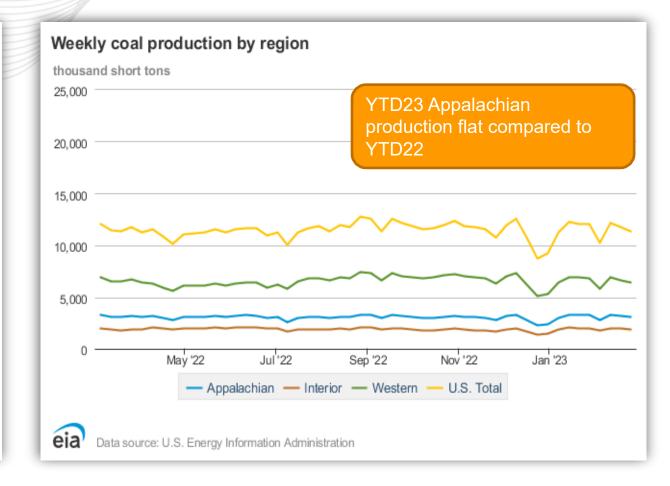


Coal Production and Price

Production flat/spot price down

Average weekly coal commodity spot prices dollars per short ton

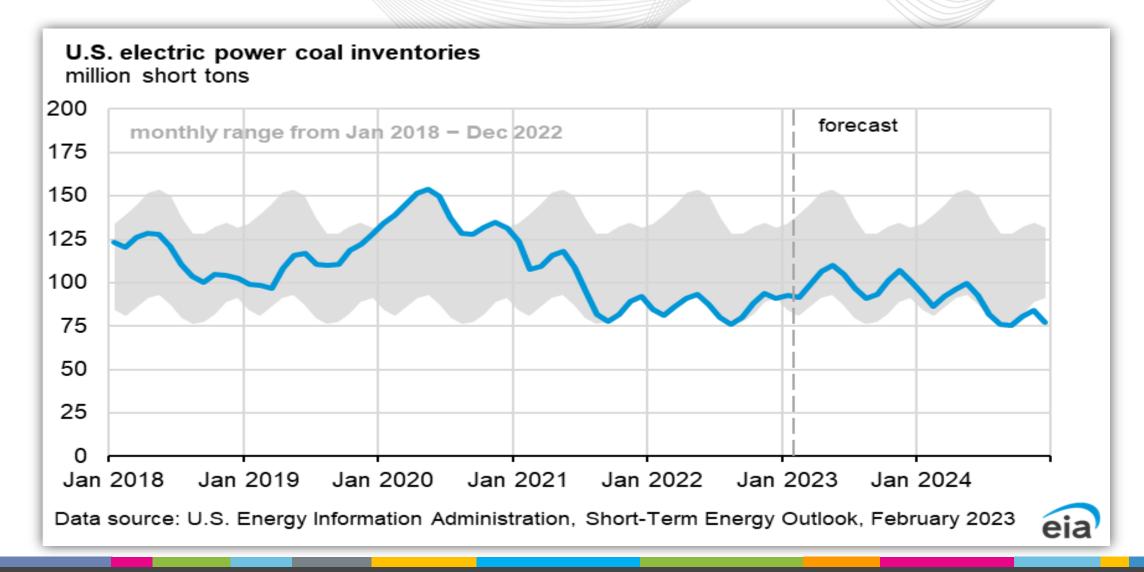
	Week end	Week ago				
	02/03/23	02/10/23	02/17/23	02/24/23	03/03/23	change
Central Appalachia 12,500 Btu, 1.2 SO ₂	\$131.65	\$131.65	\$135.70	\$135.70	\$128.60	\$-7.10
Northern Appalachia 13,000 Btu, < 3.0 SO ₂	\$97.75	\$97.75	\$100.75	\$100.75	\$97.50	\$-3.25
Illinois Basin 11,800 Btu, 5.0 SO ₂	\$123.75	\$123.75	\$123.75	\$123.75	\$107.00	\$-16.75
Powder River Basin 8,800 Btu, 0.8 SO ₂	\$15.40	\$15.40	\$15.50	\$15.50	\$15.30	\$-0.20
Uinta Basin 11,700 Btu, 0.8 SO ₂	\$37.55	\$37.55	\$37.40	\$37.40	\$37.25	\$-0.15





Electric Power Coal Inventories

EIA forecasted inventory continues to decline based on anticipated generator retirements





Production

- Average daily rates above 2022 levels
- Current low gas price environment could lead to leveling off or even lowering production

Storage

 19% inventory surplus to the 5 year average on warmer winter conditions

Prices

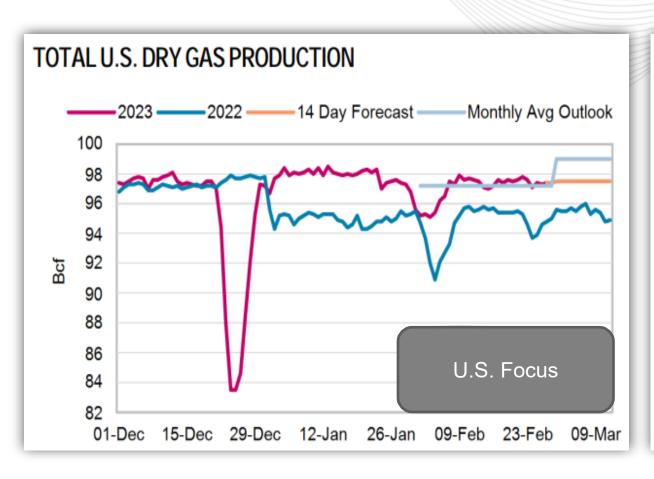
- Low spot prices (<\$2.50/mmbtu) across the footprint
- April futures
 price trading
 around
 \$2.60/mmbtu
 after bottoming
 just under
 \$2/mmbtu at the
 end of February

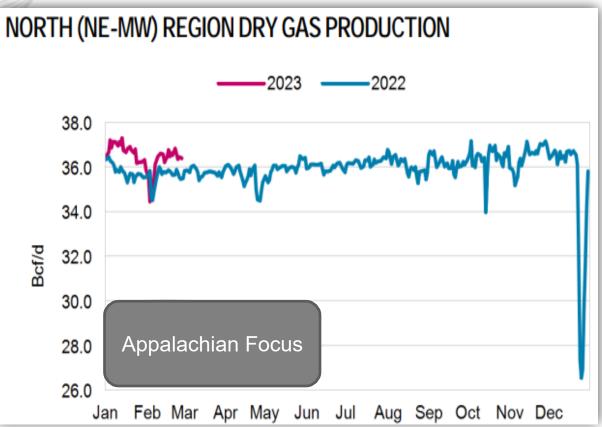
LNG

- Export capacity continues to be fully utilized
- Freeport, Texas terminal ramping back up to full 2 bcf/day capacity



Daily Natural Gas Production Total U.S. and Northeast Production

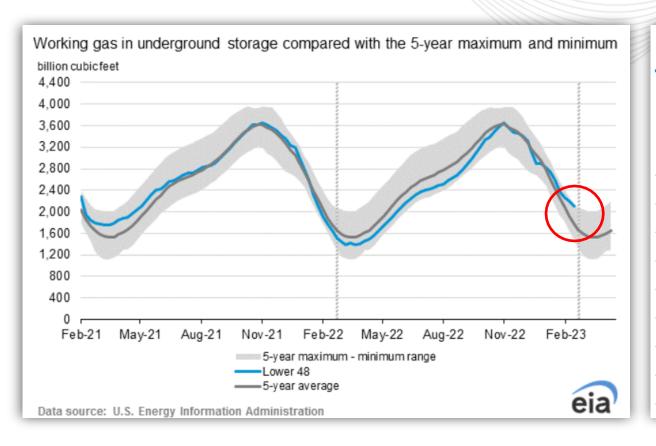






Natural Gas Underground Storage – As Of 2/24/23

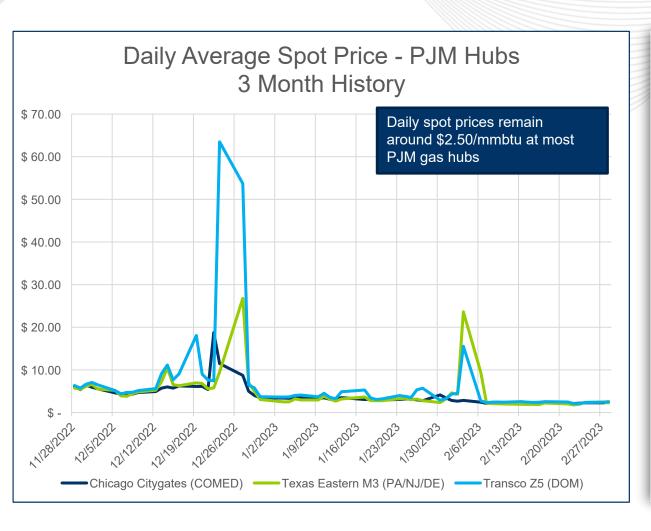
19% above 5 year average

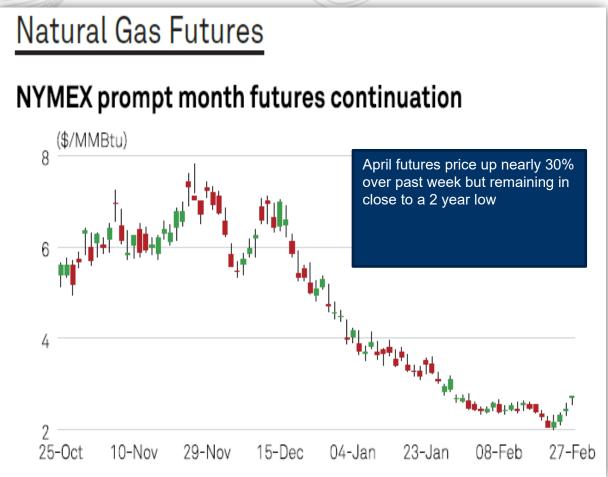


Working gas in underground storage, Lower 48 states ☐ Summary text ☐ CSV ☐ JSN									
				Historical Comparisons					
	Stocks billion cubic feet (Bcf)					Year ago (02/24/22)		5-year average (2018-22)	
Region	02/24/23	02/17/23	net change	implied flow	Bcf	% change	Bcf	% change	
East	451	479	-28	-28	363	24.2	390	15.6	
Midwest	544	575	-31	-31	411	32.4	446	22.0	
Mountain	99	106	-7	-7	97	2.1	100	-1.0	
Pacific	99	108	-9	-9	166	-40.4	176	-43.8	
South Central	922	926	-4	-4	625	47.5	660	39.7	
Salt	261	262	-1	-1	164	59.1	187	39.6	
Nonsalt	661	664	-3	-3	461	43.4	473	39.7	
Total	2,114	2,195	-81	-81	1,663	27.1	1,772	19.3	



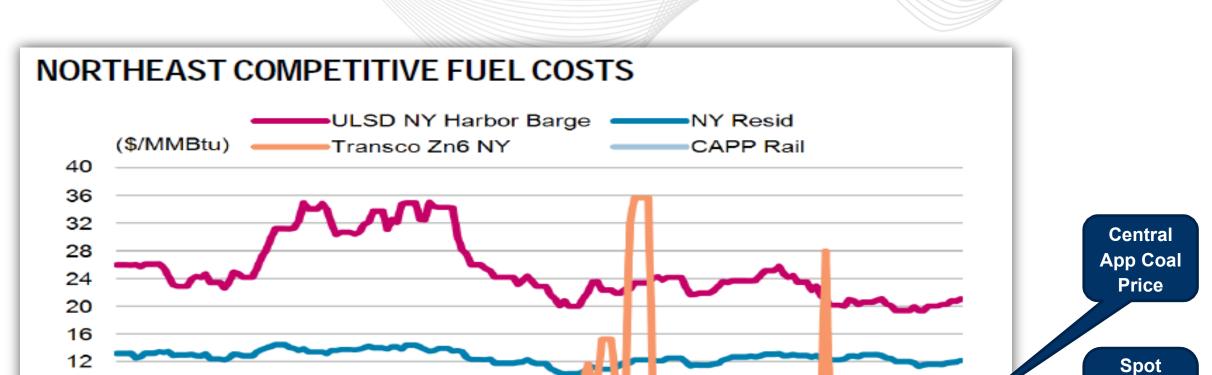
Daily Spot and Futures NG Prices







Competitive Fuel Cost Comparison Gas price < coal price



03-Jan

03-Dec

10

03-Mar

03-Feb

Transco Z6 Gas Price

03-Sep

03-Oct

03-Nov



Regional Inventory

 EIA PADD 1 (East Coast) inventories of low sulfur diesel and residual fuel oil continue to improve helped by an overall mild winter

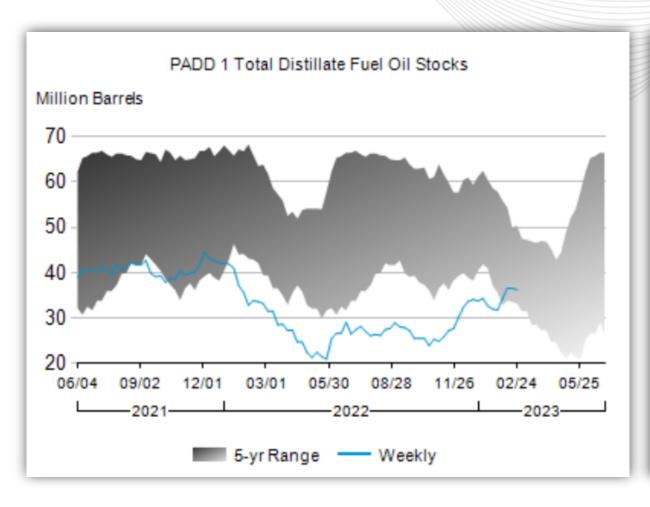
Prices

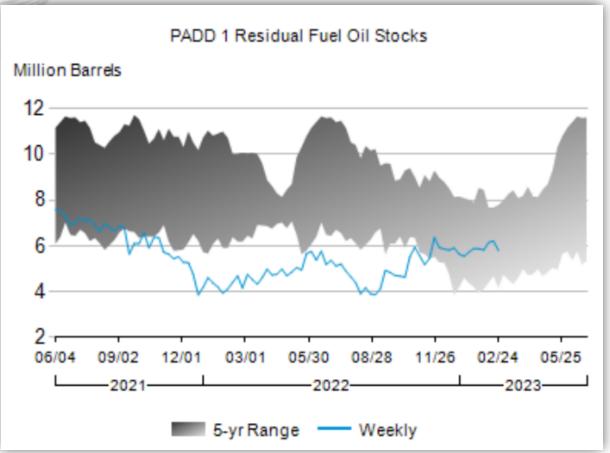
 ULSD has dropped below \$3/gal. continuing a gradual downtrend from the near \$6/gal. peak in early 2022



PADD 1 East Coast Distillate and Residual Fuel Inventory

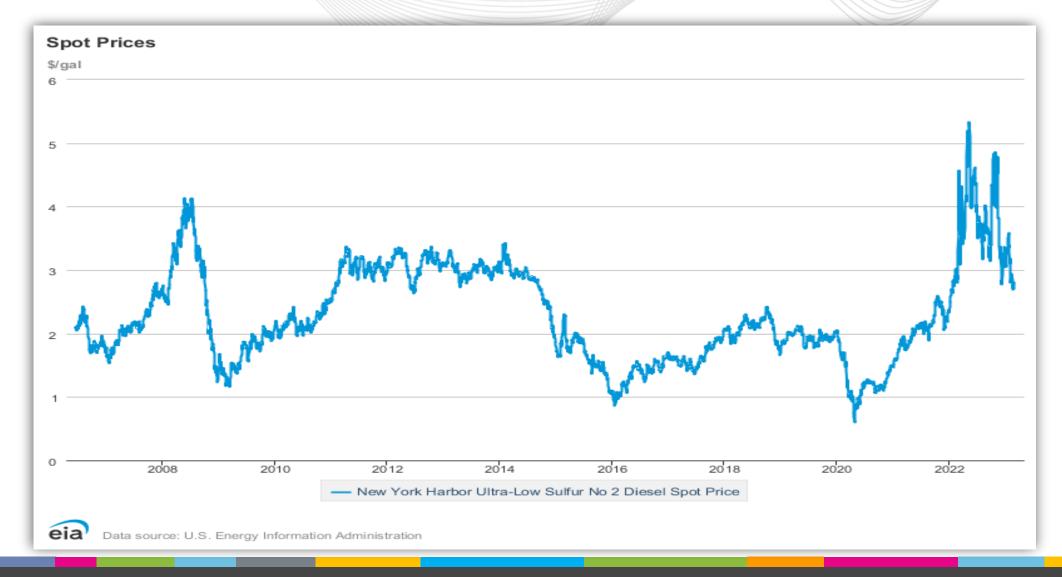
As of 2/24/23







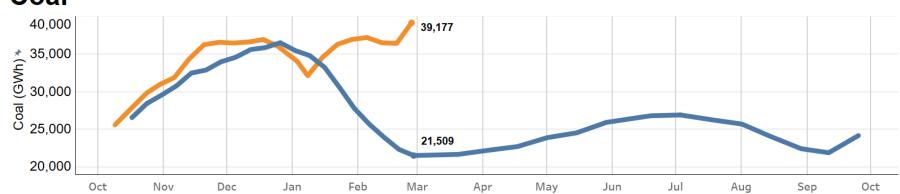
Ultra Low Sulfur Diesel Spot Price at NY Harbor



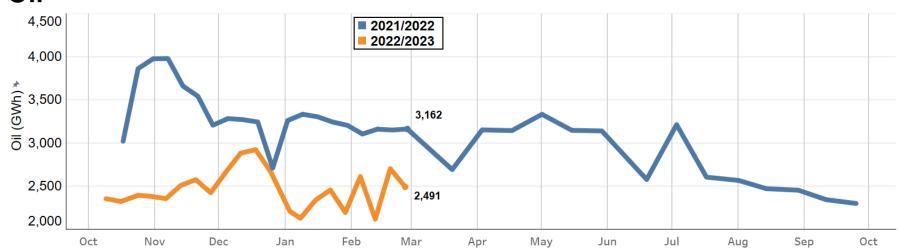


GWh of Fuel Inventory

Coal



Oil





Generator Fuel Data Requests

- With overall improvements in fuel and non fuel consumable inventories and diminished supply chain risk, PJM has announced a suspension of these data requests
- PJM will continue to assess the needs for this data for operational planning purposes and reserves the right to initiate future requests as needed
- PJM encourages generators to continue to utilize Markets Gateway to accurately identify fuel related operational restrictions



SME/Presenter:
Brian J Fitzpatrick,
brian.Fitzpatrick@pjm.com

Fuel Supply Update



Member Hotline

(610) 666 - 8980

(866) 400 - 8980

custsvc@pjm.com

