

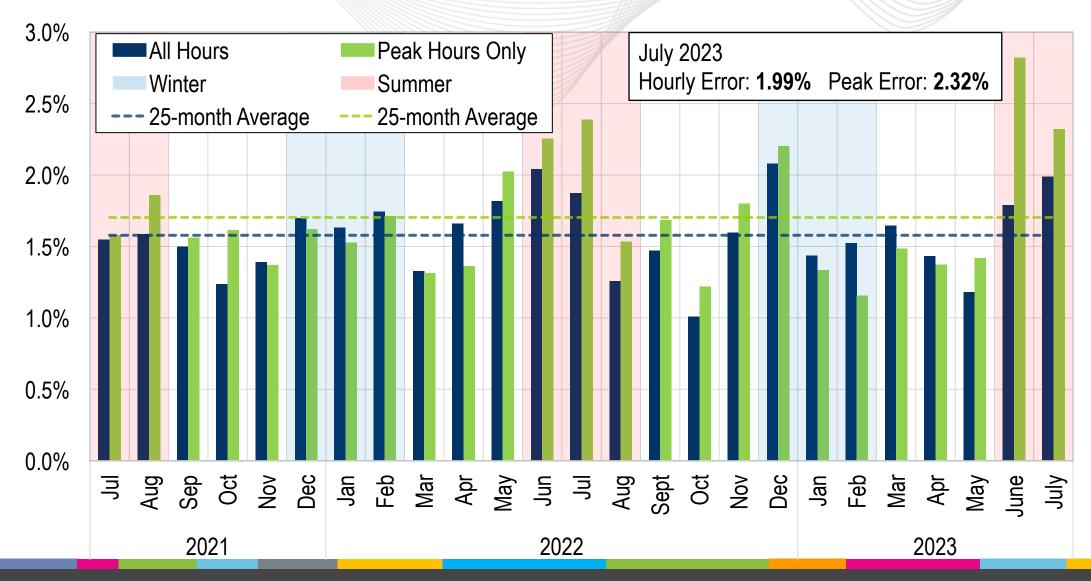
## System Operations Report

Hong Chen
Principal Engineer, Markets Coordination
Operating Committee
August 10, 2023

www.pjm.com | Public PJM©2023

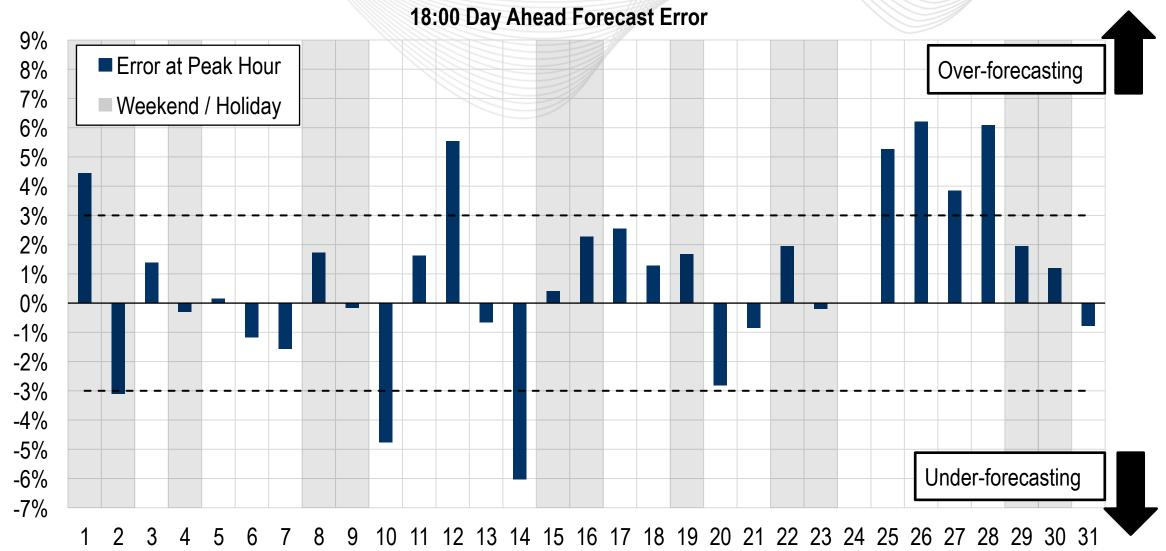


### Average Load Forecast Error



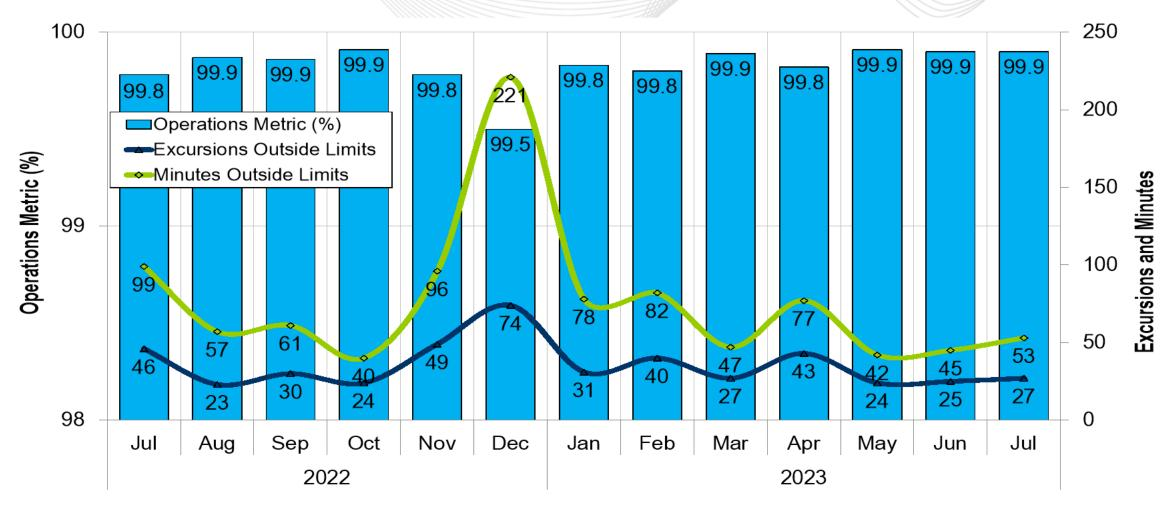


## Daily Peak Forecast Error (July)





## Monthly BAAL Performance Score



PJM's BAAL performance has exceeded the goal of 99% for each month in 2022 and 2023.



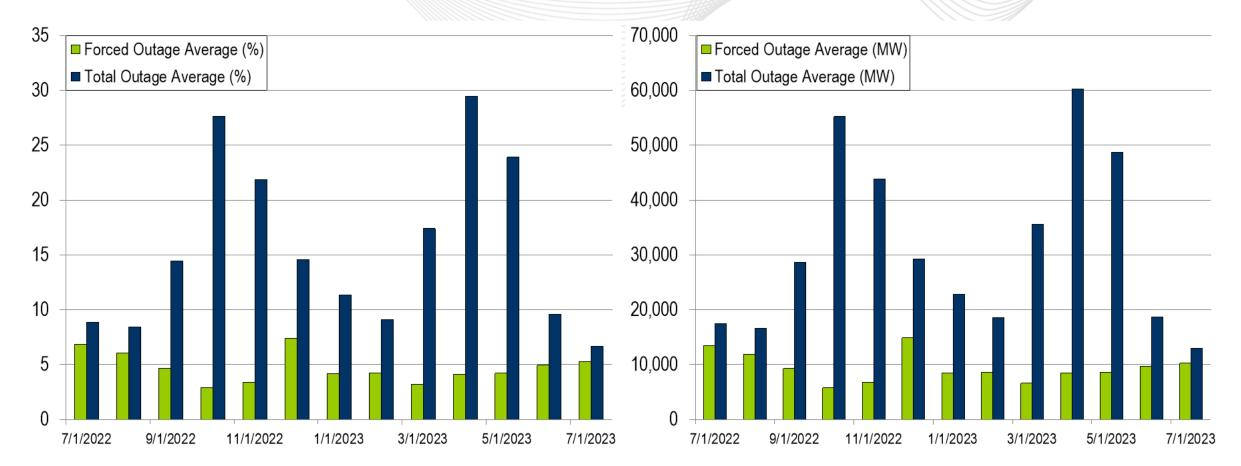
- 8 Shared Reserve events
- The following Emergency Procedures occurred:
  - 2 Maximum Generation Emergency Alerts
  - 1 Unit Startup Notification Alert
  - 10 Hot Weather Alert
  - –21 Post Contingency Local Load Relief Warnings



- 2 Shortage Cases Approved
- The approved Shortage Cases occurred on:
  - **-** 07/21/2023:
    - 2 Shortage Cases for intervals 16:50 16:59
    - Factors: Load came in higher than forecast and CTs called not online yet



## RTO Generation Outage Rate - Monthly

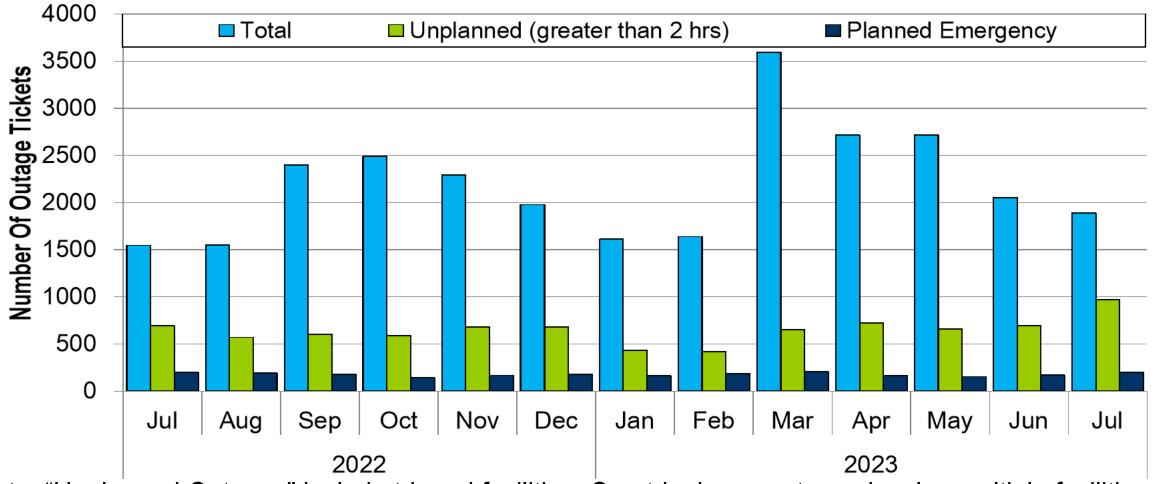


The 13-month average forced outage rate is 4.73% or 9,433 MW. The 13-month average total outage rate is 15.66% or 31,479 MW.

www.pjm.com | Public 7 PJM©2023



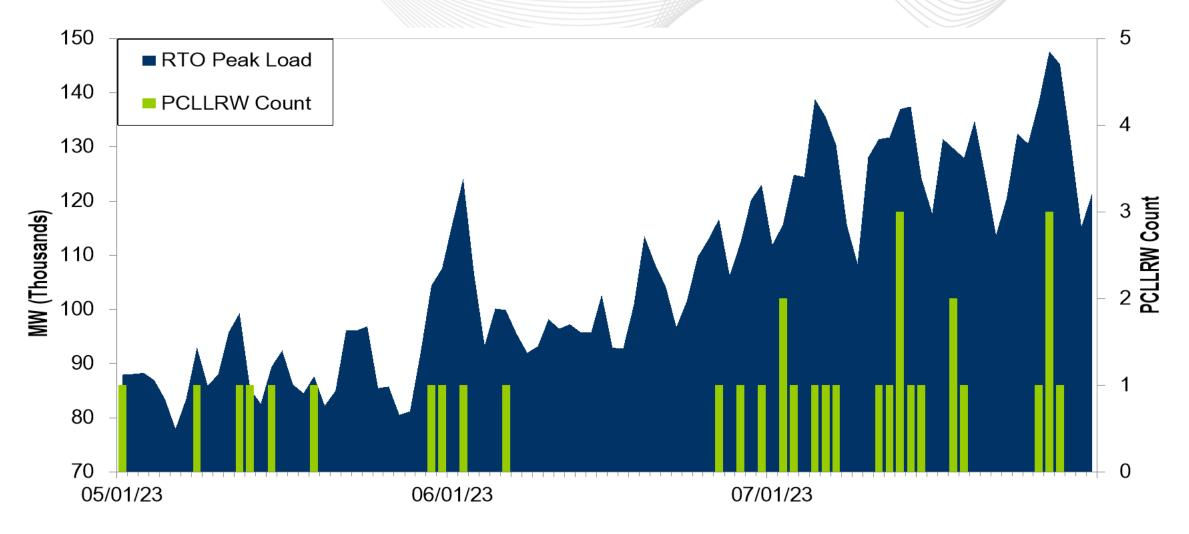
## 2022-2023 Planned Emergency, Unplanned, and Total Outages by Ticket



Note: "Unplanned Outages" include tripped facilities. One tripping event may involve multiple facilities.



## PCLLRW Count Vs. Peak Load - Daily Values For 3 Months





• There were no spin events in July 2023



Presenter:

Stephanie Schwarz,

Stephanie.Schwarz@pjm.com

SME:

Ross Kelly,

Ross.Kelly@pjm.com

**System Operations Report** 



#### Member Hotline

(610) 666 - 8980

(866) 400 - 8980

custsvc@pjm.com



# Appendix

www.pjm.com | Public PJM©2023



## Balancing Authority ACE Limit - Performance Measure

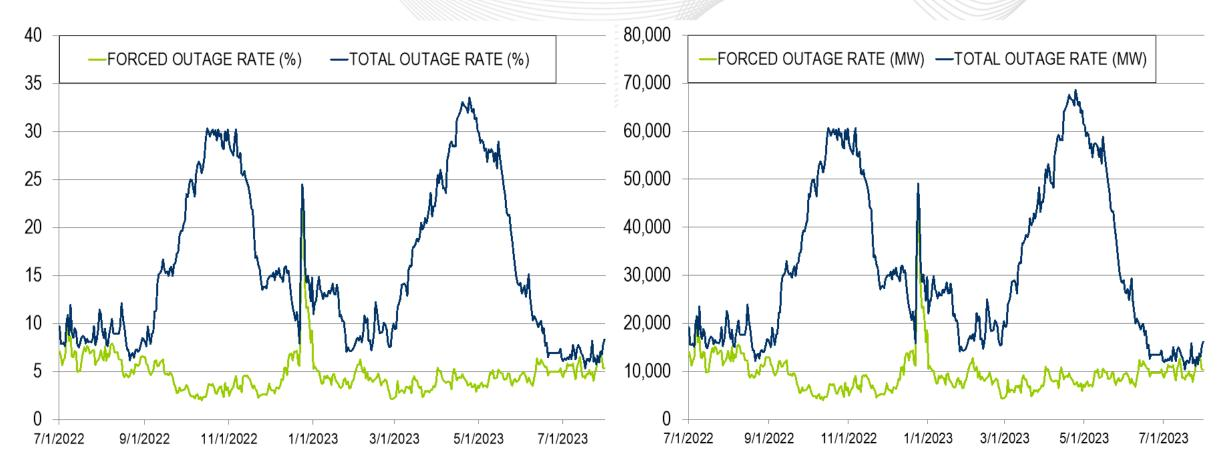
#### **Goal Measurement: Balancing Authority ACE Limit (BAAL)**

- The purpose of the new BAAL standard is to maintain interconnection frequency within a predefined frequency profile under all conditions (normal and abnormal), to prevent frequency-related instability, unplanned tripping of load or generation, or uncontrolled separation or cascading outages that adversely impact the reliability of the interconnection. NERC requires each balancing authority demonstrate real-time monitoring of ACE and interconnection frequency against associated limits and shall balance its resources and demands in real time so that its Reporting ACE does not exceed the BAAL (BAAL LOW or BAAL HIGH) for a continuous time period greater than 30 minutes for each event.
- PJM directly measures the total number of BAAL excursions in minutes compared to the total number of minutes within a month. PJM has set a target value for this performance goal at 99% on a daily and monthly basis. In addition, current NERC rules limit the recovery period to no more than 30 minutes for a single event.

www.pjm.com | Public PJM©2023



## RTO Generation Outage Rate - Daily



The 13-month average forced outage rate is 4.73% or 9,433 MW. The 13-month average total outage rate is 15.66% or 31,479 MW.



## PCLLRW Count Vs. Peak Load - Daily Values For 13 Months

