ACE 2024 Submission of Supplemental Projects for Inclusion in the Local Plan



M-3 Process ACE Transmission Zone Quinton New Customer Line

Need Number: ACE-2022-002

Process Stage: Submission of Supplemental Project for inclusion in the Local Plan 2/23/2024

Previously Presented:

Need Meeting 9/15/22 Solution Meeting 9/14/23

Project Driver: Customer Service

Specific Assumption Reference:

New transmission customer interconnections or modification to an existing customer

Problem Statement:

New customer is installing 32.5 MVA load in the Salem County, NJ area. Distribution infrastructure in the area cannot adequately accommodate this load.





M-3 Process ACE Transmission Zone Quinton New Customer Line

Need Number: ACE-2022-002

Process Stage: Submission of Supplemental Project for inclusion in the Local Plan 2/23/2024

Proposed Solution:

- Install a new 69 kV terminal position at Quinton substation
- Install new 11-mile 69kV line to provide service to the customer

Estimated cost: \$4.6M

Alternatives Considered:

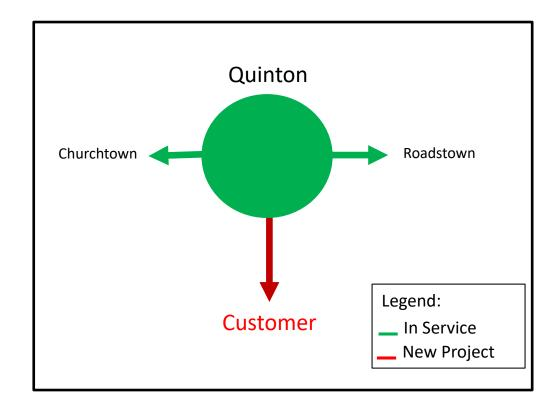
- Construct a new 12kV express feeder from the Quinton substation
 - Express feeder can supply only up to 9 MVA of load

Projected In-Service: 04/30/24

Supplemental Project ID: s3154.1

Project Status: Engineering

Model: 2027 RTEP



ACE Local Plan - 2024



Need Number: ACE-2022-009

Process Stage: Submission of Supplemental Project for inclusion in the Local Plan 2/23/2024Previously Presented: Need Meeting 8/18/2022

Solution Meeting 9/14/2023

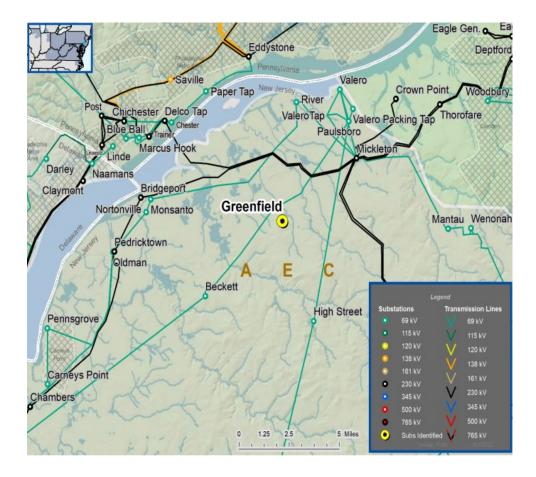
Project Driver: Customer Service

Specific Assumption Reference:

Transmission System configuration changes due to new or expansion of existing distribution substations

Problem Statement:

ACE's existing distribution system is unable to serve the growing distribution customer load of 35 MVA in the Logan area





Need Number: ACE-2022-009

Process Stage: Submission of Supplemental Project for inclusion in the Local Plan 2/23/2024

Proposed Solution:

- Construct new six (6) breaker 69 kV ring bus substation by cutting into Paulsboro – Beckett line
- Install a 30 MVAR Cap bank at Woolwich Substation
- Install 2 new 69/12 kV 40MVA transformers to address the growing distribution load in the area

Estimated cost: \$18M

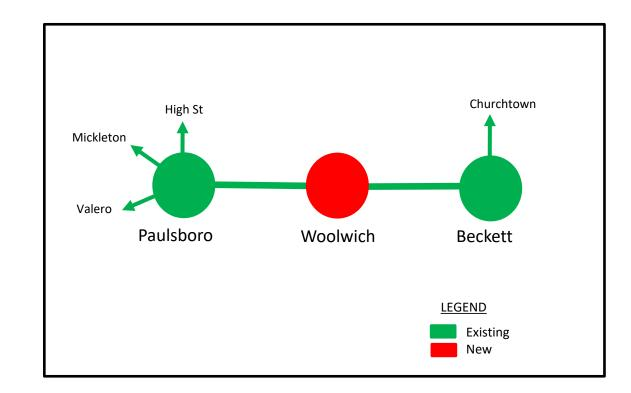
Alternatives Considered:

- Install second transformer at Nortonville substation
 - Second transformer doesn't physically fit within the available space in the substation

Projected In-Service: 1/31/2028

Supplemental Project ID: s3149.1

Project Status: Engineering **Model:** 2027 RTEP





M-3 Process ACE Transmission Zone 0725 & 0726 Churchtown - Woodstown 69kV Lines Rebuild

Need Number: ACE-2024-001

Process Stage: Submission of Supplemental Project for inclusion in the Local Plan 5/13/2024

Previously Presented:

Need Meeting 01/18/24

Solution Meeting 02/15/24

Project Driver: Equipment Material Condition, Performance and Risk

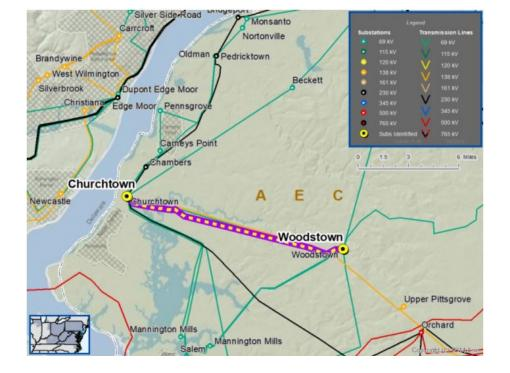
Specific Assumption Reference:

- Transmission infrastructure replacements (EOL/condition/obsolescence) that are consistent with efficient asset management decisions
- Programmatic review and/or replacement of breakers, relays, wood poles, cables, etc.
- Internal and/or regulatory recommended design guidelines or standards

Problem Statement:

 Existing 69kV circuits 0725 and 0726 between Churchtown and Woodstown (approx. 10.6 miles), are 94 years old. There are 78 structures along this circuit of which, 59 are the original steel lattice towers erected in 1929 and are showing signs of deterioration. This line experienced 5 interruptions since 2019. Maintenance costs of the lines have increased.

ACE Local Plan 2024





Need Number: ACE-2024-001

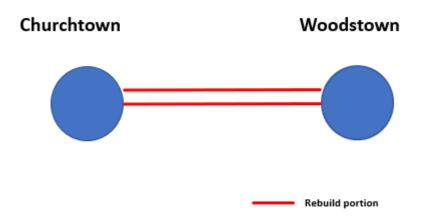
Process Stage: Submission of Supplemental Project for inclusion in the Local Plan 5/13/2024

Proposed Solution:

 Rebuild 0725 and 0726 Churchtown – Woodstown 69kV lines using 795 ACSR and replacing the existing shield wire with new OPGW

Facility	Summer Normal	Summer Emergency	Winter Normal	Winter Emergency	
Churchtown to Woodstown Line 0725/0726	Existing (MVA)				
	63	72	76	92	
	Proposed (MVA)				
	72	84	82	95	

Estimated cost: \$31 M Projected In-Service: 12/31/2028 Supplemental Project ID: s3278.1 Project Status: Conceptual Model: 2028 RTEP





M-3 Process ACE Transmission Zone Mickleton 230/69 kV T1 Replacement

Need Number: ACE-2023-001

Process Stage: Submission of Supplemental Project for inclusion in the Local Plan 10/16/2024

Previously Presented:

Needs Meeting 10/31/2023 Solutions Meeting 12/05/2023

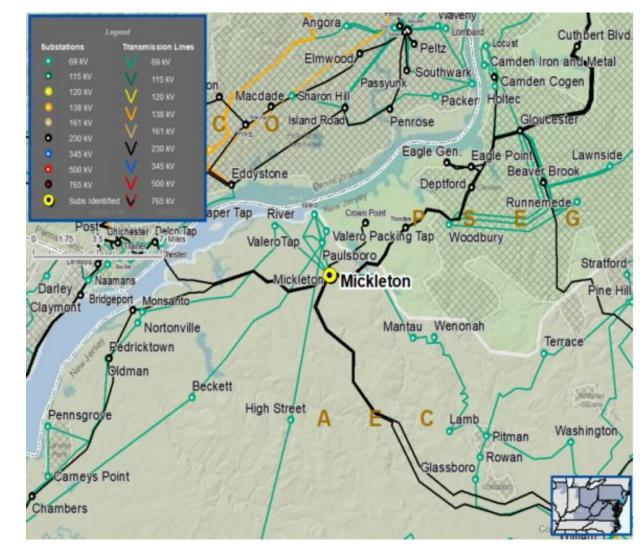
Project Driver: Equipment Material Condition, Performance and Risk

Specific Assumption Reference:

- Transmission infrastructure replacements (EOL/condition/obsolescence) that are consistent with efficient asset management decisions
- Programmatic review and/or replacement of breakers, relays, wood poles, cables, etc.

Problem Statement:

Mickleton 230/69 kV T1 transformer was originally installed in 1987. The transformer is in deteriorating condition due to insulation wear and recurring cooling issues.





M-3 Process ACE Transmission Zone Mickleton 230/69 kV T1 Replacement

Need Number: ACE-2023-001

Process Stage: Submission of Supplemental Project for inclusion in the Local Plan 10/16/2024

Selected Solution:

At Mickleton Substation, replace the existing transformer with a new 230/69 kV three-phase autotransformer

Facility	Summer Normal (MVA)	Summer Emergency (MVA)	Winter Normal (MVA)	Winter Emergency (MVA)		
	Existing					
Mickleton 230/69kV T1	185	220	212	239		
	Proposed					
	239	239	239	239		

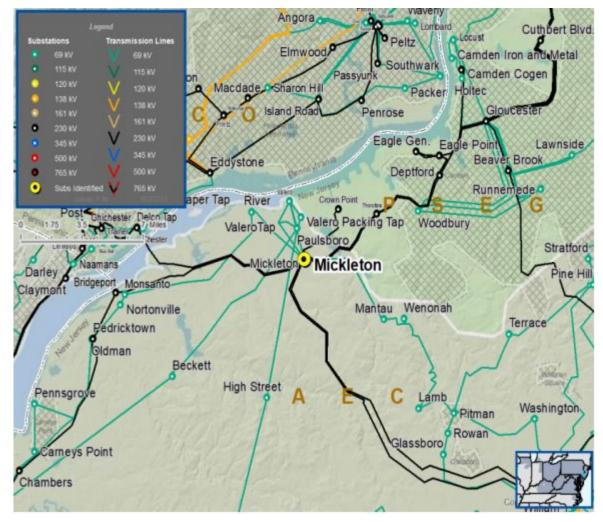
Estimated Cost: \$5.9 M

Projected In-Service: 05/31/25

Supplemental Project ID: s3180.1

Project Status: Engineering

Model: 2028 RTEP





M-3 Process ACE Transmission Zone New Transformer at Lamb Substation

Need Number: ACE-2023-002

Process Stage: Submission of Supplemental Project for inclusion in the Local Plan 10/16/2024

Previously Presented:

Needs Meeting 11/16/2023 Solutions Meeting 1/18/2024

Project Driver:

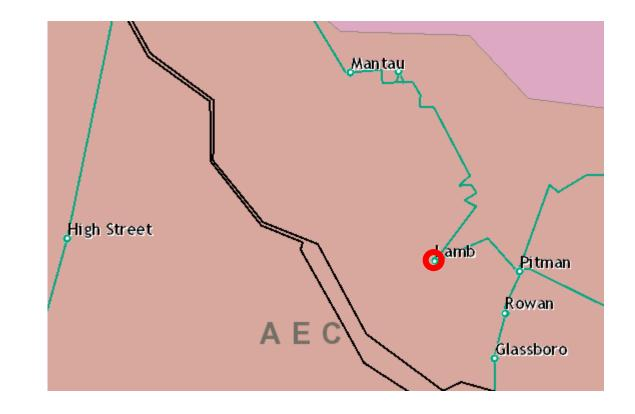
Customer Service

Specific Assumption Reference:

- Building to support future economic growth
- Transmission System configuration changes due to new or expansion of existing distribution substations

Problem Statement:

ACE Distribution Capacity Planning requested additional capacity in the Glassboro NJ region to accommodate load growth of 12 MVA. Existing distribution facilities do not have enough capacity to accommodate this load growth.





M-3 Process ACE Transmission Zone New Transformer at Lamb Substation

Need Number: ACE-2023-002

Process Stage: Submission of Supplemental Project for inclusion in the Local Plan 10/16/2024

Selected Solution:

- Install a new 69/12 kV 40 MVA transformer at Lamb substation
- Install a new 69 kV tie breaker on existing 69 kV bus at Lamb substation

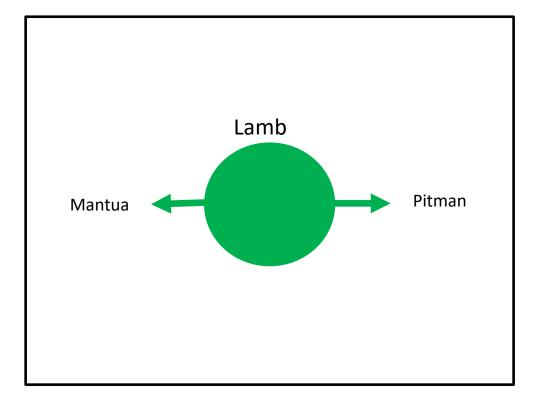
Estimated Cost: \$2.5 M

Projected In-Service: 6/30/2027

Supplemental Project ID: s3181.1

Project Status: Conceptual

Model: 2027 RTEP



Revision History

2/23/2024 – V1 – Posted Local plan for s3149.1, s3154.1 5/13/2024 – V2 – Added s3278.1 10/16/2024 – V3 – added s3180.1 and s3181.1