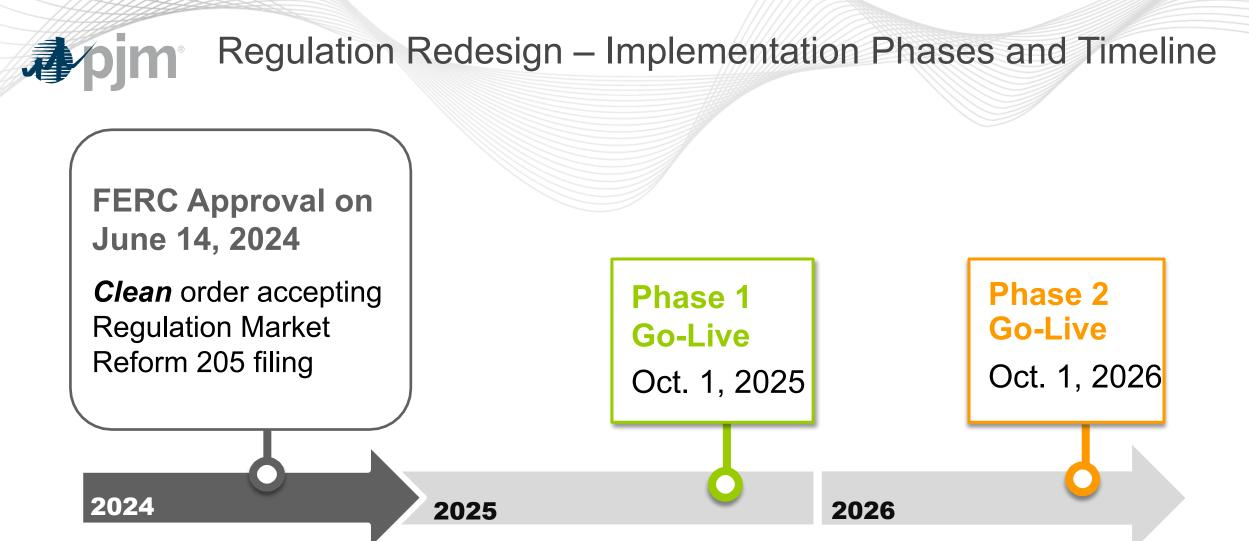


Markets Gateway and Data Miner 2 Changes Regulation Redesign Phase 1

As of June 9, 2025



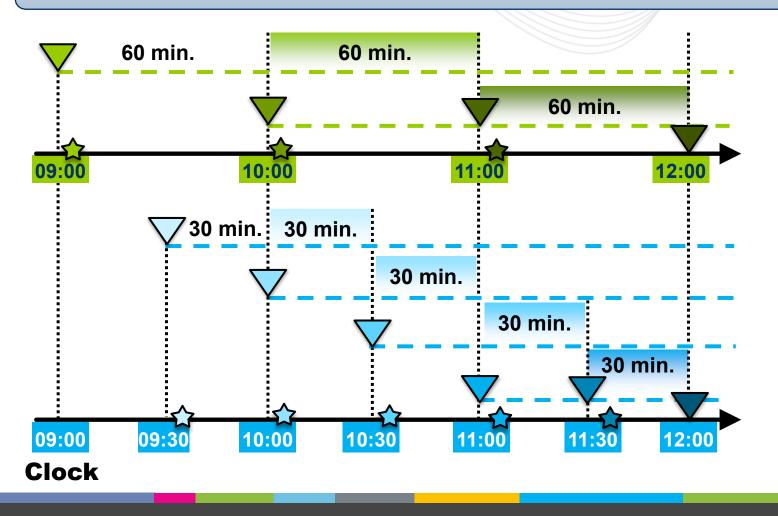


- Regulation Redesign Phase 1 Markets Gateway Changes
- 1. Consolidates two signals (RegA and RegD) bi-directional to one signal (Reg or RegA) bi-directional will eliminate RegD Offers;
- 2. Removes the Variable Operation and Maintenance (VOM) component from the Regulation Offers except for the Regulation only (non-energy) resources;
- 3. Changes the Regulation Performance Offer to Mileage Offer
- 4. While Regulation clearing and commitment changes to every 30-minutes, the inflexible reserve clearing and commitment remain at every 60 minutes.



Regulation Clearing and Commitment in ASO – Phase 1 & 2

Move to a 30-Minute Clearing Time and Commitment Duration

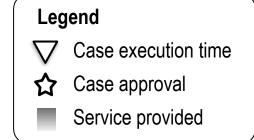


STATUS QUO

- 60 minutes prior to target time
- Looks ahead 60 minutes beyond target time

PHASE 1 & 2

- 30 minutes prior to target time
- Looks ahead 30 minutes beyond target time



Markets Gateway Summary of Changes

#	Markets Gateway Screen	Summary Description
1	Demand Response > Regulation Market > Offers / Updates Generator > Regulation Market > Offers / Updates	On Offer page, removed column 'Type' for A/D On Update page, merged, deleted and rearranged columns;
2	Demand Response > Regulation Market > Offers Generator > Regulation Market > Offers	Changed Performance Offer Price to Mileage Offer Price Changed Performance Offer Cost to Mileage Offer Cost
3	Generator > Regulation Market > Offers	Removed VOM except for regulation-only resources
4	Demand Response > Regulation Market > Updates Generator > Regulation Market > Updates	Changed Performance Offer Price to Mileage Offer Price Changed Performance Offer Cost to Mileage Offer Cost
5	Demand Response > Regulation Market > Availability Updates Generator > Regulation Market > Availability Updates	New screen to indicate availability status and self-schedule on a 30-minute granularity
6	Demand Response > Market Results > Regulation Award Generator > Market Results > Regulation Award	Changed Regulation Award page from hourly granularity to 30- minutes, deleted RegD columns
7	Public > Market Results Ancillary > Regulation Results	Changed Regulation Award page from hourly granularity to 30- minutes

pjm



Offer Parameter Deadlines

Offer Type	Markets Gateway Location	Deadline to Update
Daily Offer	Demand Response > Regulation Market > Offers	End of Rebid Period (14:15) the day before the Operating Day
	Generator > Regulation Market > Offers	
Hourly Updates	Demand Response > Regulation Markets > Updates	65 Minutes Prior to the Operating Hour*
	Generator > Regulation Market > Updates	
30 Min Availability (Regulation only)	Demand Response > Regulation Market > Availability Updates	35 Minutes Prior to the Operating Period
	Generator > Regulation Market > Availability Updates	

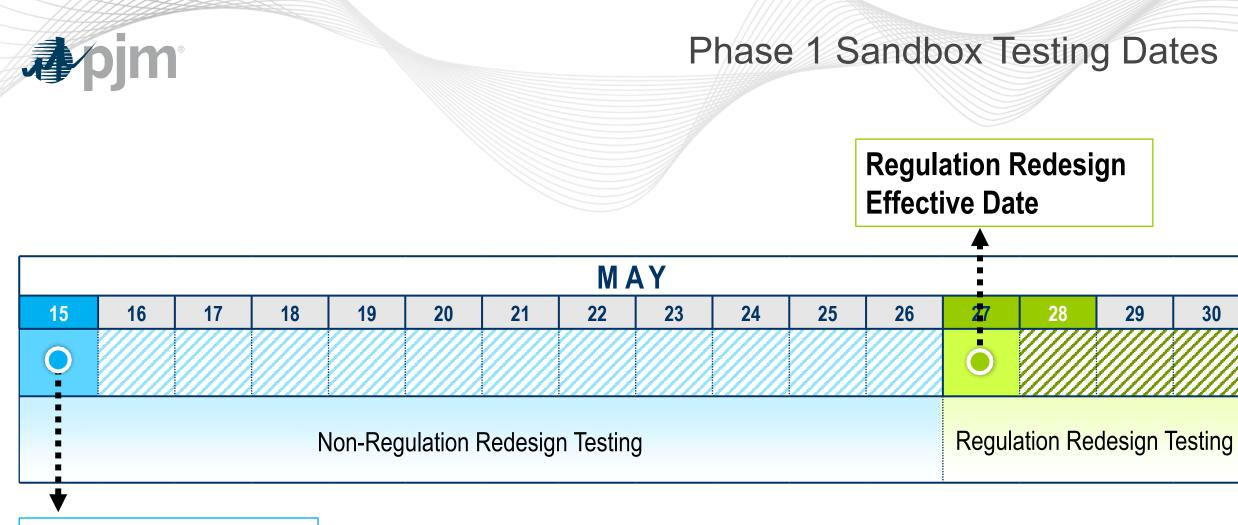
*Note: Hourly Regulation Capability Offer Price/Cost and Hourly Regulation Mileage Offer Price/Cost can only be updated intraday for resources that are opted in to Intraday Offers (IDO). If opted out of IDO, they may still be submitted prior to 14:15 the day before the Operating Day



Sample ASO Case Execution, Posting and Target Intervals

Cases Execution Time		Products Types	Markets Gateway Posting Deadline	Target Time (Begin)		
ASO 00	12:30	Regulation & Reserves	12:50	13:00		
ASO 30	13:00	Regulation Only	13:20	13:30		
ASO 00	13:30	Regulation & Reserves	13:50	14:00		
ASO 30	14:00	Regulation Only	14:20	14:30		

- Regulation and Reserves results notification of at least 10 minutes before the operating time
- If ASO 30 is missed, All-Call must go out by hh:20 to extend the last Regulation assignment;
- If ASO 00 is missed, All-Call must go out by hh:50 to extend the last Regulation and Inflexible Reserve assignment



Sandbox Opening for Regulation Redesign Phase 1 Posted Technical Documents for Markets Gateway Changes

The following documents have been posted on the Markets Gateway documents page under a new section called **Regulation Redesign**:

<u>PJM.com > Markets & Operations > PJM Tools > Markets Gateway</u>

- 1. PJM External Interface Specification Guide
- 2. XSD Schema



Data Miner 2 Summary of Changes

#	Data Miner 2 Feed Location	Summary Description
1	Ancillary Services > Real-Time Ancillary Service Market Results	Update 'Regulation Performance Clearing Price' to 'Regulation Mileage Clearing Price', Remove 'REGD MW' column
2	Ancillary Services > Regulation Market Data	Change from hourly granularity to 30-minute, Remove RegD related columns, Update RegA related columns to just Reg
3	Ancillary Services > Regulation Prices	Update 'Performance Clearing Price' to 'Mileage Clearing Price', Remove Marginal Benefits Factor column
4	Ancillary Services > PJM Regulation Zone Preliminary Billing Data	Update 'Regulation Market Performance Clearing Price' to 'Regulation Market Mileage Clearing Price', Update 'Total PJM Regulation Market Performance Clearing Price Credits to 'Total PJM Regulation Market Mileage Clearing Price Credits'
5	Locational Marginal Prices > Real-Time Ancillary Service Five-Minute LMPs	Update 'RTO Regulation Performance' in Ancillary Service column to 'RTO Regulation Mileage'
6	Locational Marginal Prices > Real-Time Ancillary Service Hourly LMPs	Update 'RTO Regulation Performance' in Ancillary Service column to 'RTO Regulation Mileage'

Email Contacts

No.	Inquiry	Email Contact
1	To request a Regulation test	RegulationTesting@pjm.com
2	Regulation telemetry – signal setup or conversion	PJMTelemetrySupport@pjm.com
3	Regulation Redesign questions	RegulationDesign@pjm.com
4	Communication to PJM Member Relations	<u>custsvc@pjm.com</u>

Jpjm





Facilitator: Tawnya Luna, <u>Tawnya.Luna@pjm.com</u>

Secretary:

Dave Miscavage, Dave.Miscavage@pjm.com

SMEs:

Michael Olaleye, <u>Michael.Olaleye@pjm.com</u> Anitha Nekkalapudi, <u>Anitha.Nekkalapudi@pjm.com</u> Matthew Pennell, <u>Matthew.Pennell@pjm.com</u>


Presenters:

Damon Fereshetian, <u>Damon.Fereshetian@pjm.com</u>; Jack Litzke, <u>Jack.Litzke@pjm.com</u>

Regulation Redesign Phase 1 – Markets Gateway and Data Miner 2 Changes







Appendix: Markets Gateway Screenshots



Generator > Regulation Market > Offers / Updates

Offers Updates Availability Updates

MRG - 2020 R 28 - POLIMER CONSIDERING

1	Location 4	Агеа	Offer MW	Capability Offer Price	Mileage Offer Price	Capability Offer Cost	Mileage Offer Cost	Econ. Max. Heat Rate	Reg. Min. Heat Rate	Variable Operating & Maintenence Expense Rate	Fuel Cost	Energy Storage Loss	Econ. Max. MW	Reg. Min. MW	Min. Offer MW	Availability	Self Scheduled	Rolling Average Performance Score
	CONTRACTOR OF STREET, S	PJM_RTO	200	1.44		1.00	100	1000	10.00		0.00		10.0	2014	1000	Available	-	1.11

Offers Updates Availability Updates

PROFESSION AND A REPORT OF A REPORT OF

Reg. Min. MW :

Reg. MW :

Reg. Max. MW :

Reduced Ramp Rate (%) : 0.0

•	Hour 🔺	Reg. MW	Reg. Min. MW	Reg. Max. MW	Spilling	Reduced Ramp Rate (%)	Min. Offer MW	Reg. Capability Offer Price	Reg. Mileage Offer Price	Reg. Capability Offer Cost	Reg. Mileage Offer Cost
	1				-	0					
	2				-	0					
	3				-	0					
	4				-	0					
	5				-	0					
	6				-	0					
	7				-	0					
	8				-	0					
	9				-	0					



Demand Response > Regulation Market > Offers / Updates

Offers Updates Availability Updates

Million -- SERVICE -- D. Lowings, Million Control, Million & Kalendard

Location A	Area	Offer MW	Capability Offer Price	Mileage Offer Price	Capability Offer Cost	Mileage Offer Cost	Reg Min. MW	Reg Max. MW	Min. Offer MW	Availability	Self Scheduled	Rolling Avg Performance Score
In president sector president	PJM_RTO	6.1	6							Available	-	0.0

Offers Updates Availability Updates

MINOR - 2021-14-00 - HIL Lowing), MINOR CONTR. MICHAE STREET, PARTY

Reg MW:

Reg Min MW:

Reg Max MW:

Hour 🔺	Reg. Min. MW	Reg. Max. MW	Reg. MW	Reg. Capability Offer Price	Reg. Mileage Offer Price	Reg. Capability Offer Cost	Reg. Mileage Offer Cost	Reg. Min. Offer MW
1								4
2								
3								
4								
5								
6								
7								
8								
9								

Demand Response > Regulation Market > Availability Updates Generator > Regulation Market > Availability Updates



Reg Availability : Available

Interval 🔺	Reg Availability	
13:00		1
13:30		
14:00		
14:30		
15:00		
15:30	V	
16:00		
16:30	Not Available	
17:00	Self Scheduled	
17:30	Available	
18:00		
18:30		



Demand Response > Market Results > Regulation Award Generator > Market Results > Regulation Award

DA Energy Award	Regulation Award	DA Synchronized Reserve Award	RT Synchronized Reserve Award	DA Non-Synchronized Reserve Award	DA Secondary Reserve Award	RT Secondary Reserve Award	
-----------------	------------------	-------------------------------	-------------------------------	-----------------------------------	----------------------------	----------------------------	--

CONTRACTOR - AND ADDRESS - AND ADDRESS

Interval 🔺	Location	Reg Offer MW	Self-Schedule MW	Reg Awarded MW	TPS Result	Reg Offer Price Used	Performance Score
Show all	•	Show all 🗸 🗸	Show all 🗸 🗸	Show all 🗸 🗸	Show all	Show all 🗸 🗸	Show all
00:30	14 SHEROHILS & SC	(100)	44	50 B	FAIL	1.00	
01:00	Provide State State State		114	104	PASS	1.00	
01:30	V TABLES AND A REAL POINT		14	1947	PASS	1.40	
02:00	#-040900#888.4-00	E.0	840	1947	PASS	1.01	
02:30	12 Contraction and a set		1947	and the second se		1.00	
03:00	10 Teaching State (1997)		last.	and a second	FAIL	10.00	
03:30	The second se	100 B	1947	hit.	FAIL	1.00	
04:00	Provide the second s	10.0	44	104	PASS	1.121 E.121	
04:30	A DOMESTIC DATE	10.00	14	10.0	PASS	1.00	
05:00	101000-000-000	10.0	1948	8.00	FAIL	1.00	
05:30	The second se		194	10	PASS	52 B	
06:00	Without State State State	E.D	1.0	1.1	PASS	1.00	
06:30	The second se	198	44	8.00	PASS		
07:00	Without State State State		104	1.0	PASS	4.01	
07:30	**************************************	(100)	53		PASS	100	



Public > Market Results Ancillary > Regulation Results

Regulation Results	DA Synchronized Reserve Results	RT Synchronized Reserve Results	DA Primary Reserve Results	RT Primary Reserve Results	DA 30 Minute Reserve Results	RT 30 Minute Reserve Results	Active Subzone	
--------------------	---------------------------------	---------------------------------	----------------------------	----------------------------	------------------------------	------------------------------	----------------	--

1000 C -- 2000 04-20

Interval A Requirement		Reg. SelfReg.ScheduledProcuredEffectiveEffectiveMWMW		Total		Deficiency		RTO Average Performance Score		Reg. Mileage				
Show all	Show all	~	Show all	~	Show all	~	Show all	~	Show all	~	Show all	~	Show all	~
00:30	19						-		C	0.0				101
01:00									0	0.0	1.1	-		14.0
01:30							100		0	0.0	1.1			12
02:00		1 1				10.0			a	0.0				60
02:30				8.8					a	0.0				14
03:00		1. P.		10		10.0			a	0.0				44
03:30	26	6.0							a	0.0		1.00		101
04:00	=								C	0.0				- 11
04:30	-				1				0	0.0				6.5
05:00	-			нн. 1					C	0.0				11
05:30	-						198		0	0.0				44
06:00							-		C	0.0	υ.	0002		144
06:30		6.8				10. P	-		0	0.0				C
07:00	-						14		C	0.0				5.5
07:30						10.0	28	÷.	0	0.0		5		1.1