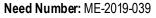
First Energy (MetEd) Local Plan Submission for the 2020 RTEP



Met-Ed Transmission Zone M-3 Process Campbelltown – Middletown – North Hershey 69 kV Line Rebuild



Process Stage: Submission of Supplemental Project for inclusion in the Local Plan 3/20/2020

Previously Presented:

Need Meeting 7/31/2019

Solutions Meeting 11/18/2019

Project Driver:

Equipment Material Condition, Performance and Risk

Specific Assumption Reference:

Line Condition Rebuild/Replacement

- Age/condition of wood pole transmission line structures
- Age/condition of steel tower or steel pole transmission line structures
- Age/condition of transmission line conductors
 System Performance Projects
- Substation/line equipment limits

Problem Statement:

Campbelltown - Middletown - North Hershey 69 kV line sections are exhibiting deterioration.

- Total line distance is approximately 19.7 miles.
- 260 out of 407 structures failed inspection (64% failure rate).
- Failure reasons include age, decay, woodpecker holes.

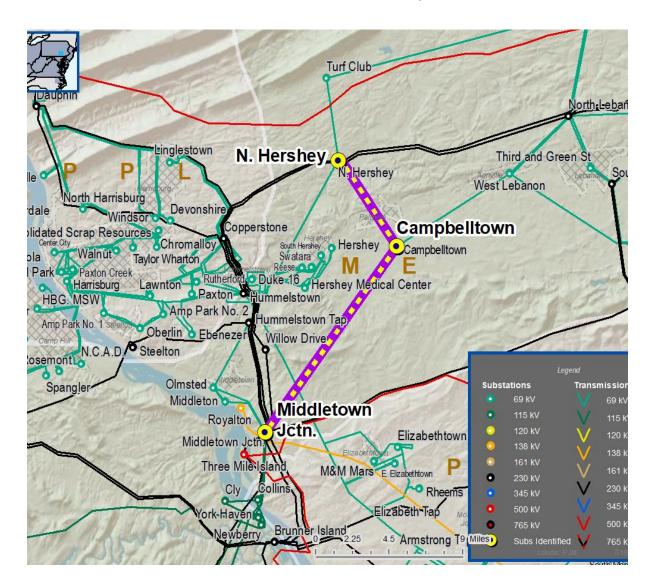
Transmission line ratings are limited by terminal equipment:

Campbelltown - Campbelltown Tap 69 kV line (substation conductor, disconnect switches, relaying)

- Existing line rating: 71/91 MVA (SN/SE)
- Existing conductor rating: 139/169 MVA (SN/SE)

Middletown - Wood St Tap 69 kV line (disconnect switches, line relaying, substation conductor)

- Existing line rating: 82/103 MVA (SN/SE)
- Existing conductor rating: 139/169 MVA (SN/SE)





Met-Ed Transmission Zone M-3 Process Campbelltown – Middletown – North Hershey 69 kV Line Rebuild

Need Number: ME-2019-039

Process Stage: Submission of Supplemental Project for inclusion in the Local Plan 3/20/2020 **Selected Solution:**

Rebuild and reconductor approximately 15.1 miles of the 19.7 mile line (s2170.1) Replace line relaying, substation conductor, and disconnect switches (s2170.2-5) Cost 30.9 M

Transmission Line Ratings:

- Middletown Wood St Tap 69 kV Line:
 - Before Proposed Solution: 82/103 MVA (SN/SE)
 - After Proposed Solution: 139/169 MVA (SN/SE)
- Wood St Tap Mill Street 69 kV Line:
 - Before Proposed Solution: 80/96 MVA (SN/SE)
 - After Proposed Solution: 139/169 MVA (SN/SE)
- Mill Street Campbelltown Tap 69 kV Line:
 - Before Proposed Solution: 74/90 MVA (SN/SE)
 - After Proposed Solution: 139/169 MVA (SN/SE)
- Campbelltown Tap North Hershey 69 kV Line:
 - Before Proposed Solution: 74/90 MVA (SN/SE)
 - After Proposed Solution: 136/169 MVA (SN/SE)
- Campbelltown Campbelltown Tap 69 kV Line:
 - Before Proposed Solution: 71/91 MVA (SN/SE)
 - After Proposed Solution: 82/103 MVA (SN/SE)

Projected In-Service: 6/30/2021

Supplemental Project ID: s2170, s2170.1, s2170.2, s2170.3, s2170.4, s2170.5 Model: 2019 RTEP model for 2024 Summer (50/50)





Met-Ed Transmission Zone M-3 Process

Middletown Junction – Olmsted – Middletown 69 kV Line Terminal Upgrades

Need Number: ME-2019-042

Process Stage: Submission of Supplemental Project for inclusion in the Local Plan 3/20/2020

Previously Presented:

Need Meeting 7/31/2019

Solutions Meeting 11/18/2019

Project Driver:

Equipment Material Condition, Performance and Risk

Specific Assumption Reference:

System Condition Projects

- Substation Condition Rebuild/Replacement System Performance Projects
- Substation/line equipment limits

Problem Statement:

Middletown Junction – Olmstead - Middletown 69 kV line – Terminal equipment has an increased risk of failure (circuit breaker, disconnect switches, line relaying) due to obsolescence of equipment. Limited spare parts are available.

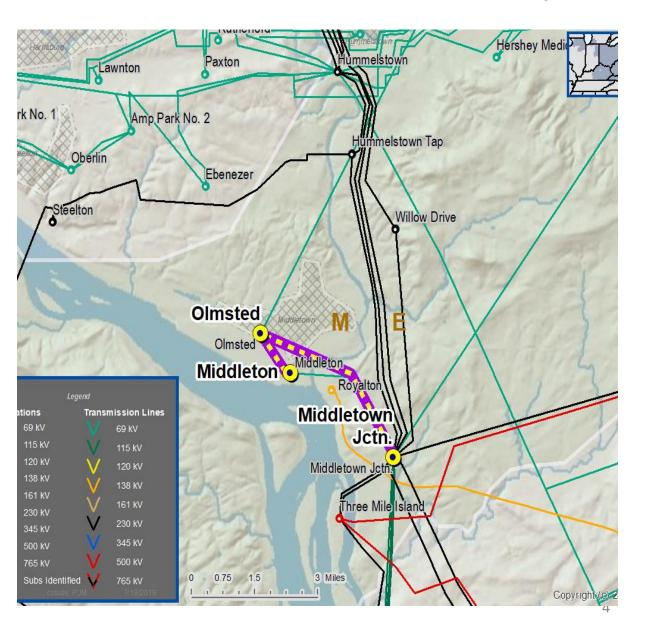
- Circuit breakers are 50+ years old with Type U bushings
- Circuit breakers have a history offailed compressor belt
- Circuit breaker has failing dielectric strength

Transmission line rating is limited by terminal equipment: Middletown Junction – Olmstead 69 kV line (line relaying)

- Existing line rating: 62/72 MVA (SN/SE)
- Existing conductor rating: 62/77 MVA (SN/SE)
- Wood Street Tap Wood Street 69 kV line (substation conductor)
- Existing line rating: 38/49 MVA (SN/SE)
- Existing conductor rating: 53/64 (SN/SÉ)

Wood Street Tap - Middletown 69 kV line (substation conductor, disconnect switches, relaying)

- Existing line rating: 51/66 MVA (SN/SE)
- Existing conductor rating: 139/169 MVA (SN/SE)





Met-Ed Transmission Zone M-3 Process

Middletown Junction – Olmsted – Middletown 69 kV Line Terminal Upgrades

Need Number: ME-2019-042

Process Stage: Submission of Supplemental Project for inclusion in the Local Plan 3/20/2020

Selected Solution Solution:

Middletown Junction 69 kV substation:

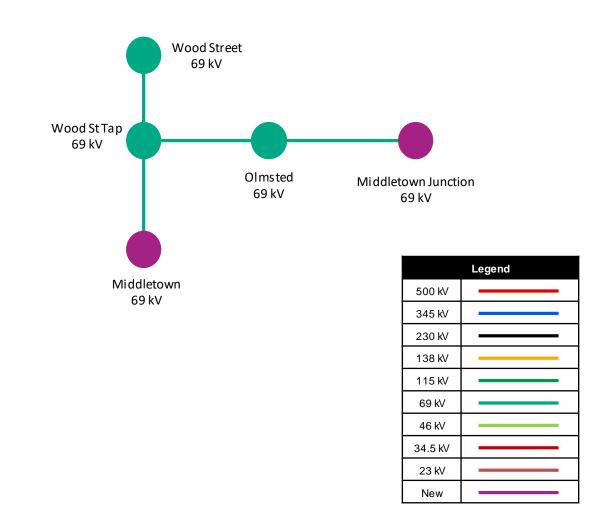
- Replace circuit breaker, disconnect switches, line relaying (s2171.1)
 Middletown 69 kV substation:
- Replace circuit breaker, disconnect switches, line relaying, substation conductor (s2171.2)

Cost \$1.6 M

Transmission Line Ratings:

- Middletown Junction Olmsted 69 kV line
 - Before Proposed Solution: 62/72 MVA (SN/SE)
 - After Proposed Solution: 62/77 MVA (SN/SE)
- Wood St Tap Middletown 69 kV line
 - Before Proposed Solution: 51/66 MVA (SN/SE)
 - After Proposed Solution: 139/169 MVA (SN/SE)

Projected In-Service: 12/31/2020 **Supplemental Project ID:** s2171, s2171.1, s2171.2 **Model:** 2019 RTEP model for 2024 Summer (50/50)





Met-Ed Transmission Zone M-3 Process Baldy – East Topton 69 kV Line Terminal Upgrade

Stroh Breinigsville Panther Trexlerto Schoene East Topton Baldy East Topton Moselem Lyons n Cmt EPennmfa M E Huff Chu tions Transmission Lines 69 kV 120 kV 138 kV 161 kV 161 kV 230 kV 345 kV 500 kV 500 kV 765 kV 0 4 Miles Subs Identified deal of a last of Copyright

Need Number: ME-2019-045

Process Stage: Submission of Supplemental Project for inclusion in the Local Plan 3/20/2020

Previously Presented:

Need Meeting 7/31/2019

Solutions Meeting 11/18/2019

Project Driver:

Equipment Material Condition, Performance and Risk

Specific Assumption Reference:

System Condition Projects

- Substation Condition Rebuild/Replacement
 System Performance Projects
- Substation/line equipment limits

Problem Statement:

Baldy – East Topton 69 kV line – Terminal equipment has an increased risk of failure (circuit breaker and line relaying) due to obsolescence of equipment. Limited spare parts are available.

East Topton circuit breaker is 40+ years old with Type U bushings and has a history of failed oil dielectric strength

Transmission line rating is limited by terminal equipment

Baldy - Kutztown 69 kV line (substation conductor)

- Existing line rating: 76/90 MVA (SN/SE)
- Existing conductor rating: 80/96 MVA (SN/SE)

Kutztown - East Topton 69 kV line (substation conductor, line relaying)

- Existing line rating: 62/62 MVA (SN/SE)
- Existing conductor rating: 80/96 MVA (SN/SE)



Met-Ed Transmission Zone M-3 Process Baldy – East Topton 69 kV Line Terminal Upgrade

Need Number: ME-2019-045

Process Stage: Submission of Supplemental Project for inclusion in the Local Plan 3/20/2020

Selected Solution:

Baldy 69 kV substation

- Replace line relaying and substation conductor (s2172.1)
 East Topton 69 kV substation
- Replace circuit breaker, line relaying, and substation conductor (s2172.2)
 Cost: \$0.7 M

Transmission Line Ratings

- Baldy Kutztown 69 kV line
 - Before Proposed Solution: 76/90 MVA (SN/SE)
 - After Proposed Solution: 80/96 MVA (SN/SE)
- Kutztown East Topton 69 kV line
 - Before Proposed Solution: 62/62 MVA (SN/SE)
 - After Proposed Solution: 80/96 MVA (SN/SE)

Projected In-Service: 12/31/2020 Supplemental Project ID: s2172, s2172.1, s2172.2 Model: 2019 RTEP model for 2024 Summer (50/50)



	Legend
500 kV	
345 kV	
230 kV	
138 kV	
115 kV	
69 kV	
46 kV	
34.5 kV	
23 kV	
New	



Met-Ed Transmission Zone M-3 Process Misoperation Relay Projects

Need Number: ME-2019-046, ME-2019-050, and ME-2019-052

Process Stage: Submission of Supplemental Project for inclusion in the Local Plan 3/20/2020

Previously Presented:

Need Meeting 7/31/2019

Solutions Meeting 11/18/2019

Project Driver:

Equipment Material Condition, Performance and Risk, Operational Flexibility and Efficiency

Specific Assumption Reference:

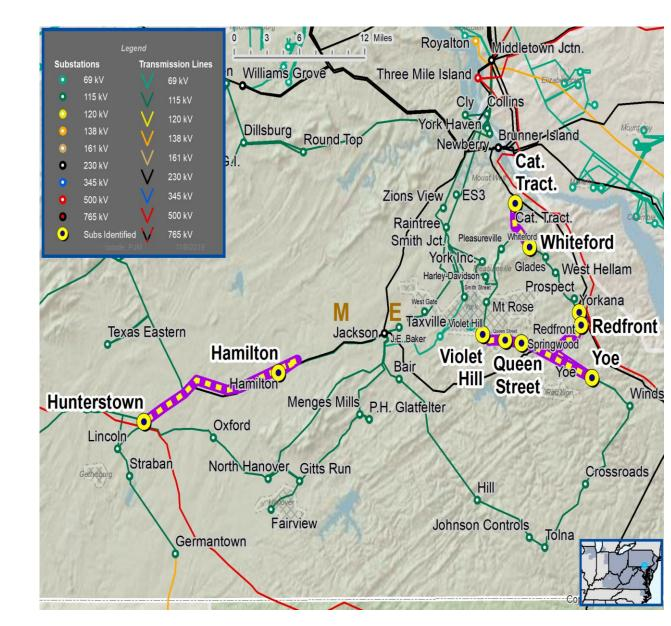
System Performance Projects Global Factors

- System reliability and performance
- Substation/line equipment limits

Upgrade Relay Schemes

- Relay schemes that have a history of misoperation
- Obsolete and difficult to repair communication equipment (DTT, Blocking, etc.)
- Communication technology upgrades
- Bus protection schemes

Continued on next slide ...





Problem Statement:

- FirstEnergy has identified protection schemes using a certain vintage of relays and communication equipment that have a history of misoperation.
- Proper operation of the protection scheme requires all the separate components perform adequately during a fault.
- In many cases the protection equipment cannot be repaired due to a lack of replacement part and available expertise in the outdated technology.
- Transmission line ratings are limited by terminal equipment.

ME-2019-	Transmission Line / Substation Locations	Existing Line Rating (SN / SE)	Existing Conductor Rating (SN / SE)	Limiting Terminal Equipment
046	Hamilton – Hunterstown 115 kV Line	221/263	232/282	Substation Conductor
050	Caterpillar Tractor – Whiteford 115 kV Line	232/277	232/282	Line Trap
	Whiteford – Glades 115 kV Line	184/223	184/223	-
052	Violet Hill – Queen Street 115 kV Line	204/266	232/282	Substation Conductor
	Queen Street – Springwood 115 kV Line	232/282	232/282	-
	Springwood – Yoe 115 kV Line	232/282	232/282	-
	Yoe – Redfront 115 kV Line	184/223	184/223	-
	Redfront – Yorkana 115 kV Line	184/223	184/223	-



Met-Ed Transmission Zone M-3 Process Misoperation Relay Projects

Selected Solution:

ME-2019-	Transmission Line / Substation Locations	Supplemental Project ID	New MVA Line Rating (SN/SE)	Scope of Work	Estimate Costs (\$ M)	Target ISD
046	Hamilton – Hunterstown 115 kV Line	s2173, s2173.1, s2173.2	232/282	 Hamilton 115 kV Substation – Replace line relaying, substation conductor, circuit breaker (s2173.1) Hunterstown 115 kV Substation – Replace line relaying (s2173.2) 	\$1.6M	6/1/2020
050	Caterpillar Tractor – Whiteford 115 kV Line Whiteford – Glades 115 kV Line	s2174, s2174.1, s2174.2	232/282 184/223	 Caterpillar Tractor 115 kV Substation – Replace line relaying, line trap (s2174.1) Glades 115 kV Substation – Replace line relaying (s2174.2) 	\$1.0M	4/1/2021
052	Violet Hill – Queen Street 115 kV Line Queen Street – Springwood 115 kV Line Springwood – Yoe 115 kV Line Yoe – Redfront 115 kV Line Redfront – Yorkana 115 kV Line	s2175, s2175.1, s2175.2	232/282 232/282 232/282 184/223 184/223	 Violet Hill 115 kV Substation – Replace line relaying, substation conductor (s2175.1) Yorkana 115 kV Substation – Replace line relaying (s2175.2) 	\$0.7M	12/1/2020

No topology changes, no bubble diagram required. **Model:** 2019 RTEP model for 2024 Summer (50/50)



Met-Ed Transmission Zone M-3 Process Portland 230/115 kV Transformer

2.25 4.5 9 Miles Shawnee Tannersville North Stroudsburg Yards Creek Bartonsville Appenzell Foxhill Kittatinny Stroudsburg (Monroe M Portland North Bangor Legend ubstation Transmission Lines Pequest River 69 kV Belvidere_Tap_ Lower Mount Bethel Energy Martins Creek Belfast • Subs Identified 🚺

Need Number: ME-2020-001

Process Stage: Submission of Supplemental Project for inclusion in the Local Plan 10/16/2020

Previously Presented:

Need Meeting 4/14/2020 Solution Meeting 07/07/2020

Project Driver:

Equipment Material Condition, Performance and Risk

Specific Assumption Reference: Equipment Failure

Problem Statement:

Portland 230/115 kV #3 Transformer was replaced with a spare transformer as a result of a failure in 2017. The transformer was installed on a temporary pad with temporary oil containment.



Need Number: MF-2020-001

Process Stage: Submission of Supplemental Project for inclusion in the Local Plan 10/16/2020

Selected Solution:

Portland Substation

Replace the #3 230/115 kV transformer and associated equipment • with a 180/240/300 MVA transformer

Transformer Rating:

Portland #3 230/115 kV Transformer

- •
- Before Proposed Solution: 185 / 284 MVA (SN/SE) After Proposed Solution (anticipated): 329 / 386 MVA (SN/SE) •


Estimated Project Cost: \$6.9M

Projected IS Date: 6/30/2021

Supplemental Project ID: s2301

Model: 2020 Series 2025 Summer RTEP 50/50

Met-Ed Transmission Zone M-3 Process Portland 230/115 kV Transformer



	Legend
500 kV	
345 kV	
230 kV	
138 kV	
115 kV	
69 kV	
46 kV	
34.5 kV	
23 kV	
New	



Met-Ed Transmission Zone M-3 Process Alburtis 230 kV Substation

Need Number: ME-2020-003 **Process Stage:** Submission of Supplemental Project for inclusion in the Local Plan 10/16/2020

Previously Presented: Need Meeting 4/14/2020 Solution Meeting 07/07/2020

Project Driver:

Operational Flexibility and Efficiency

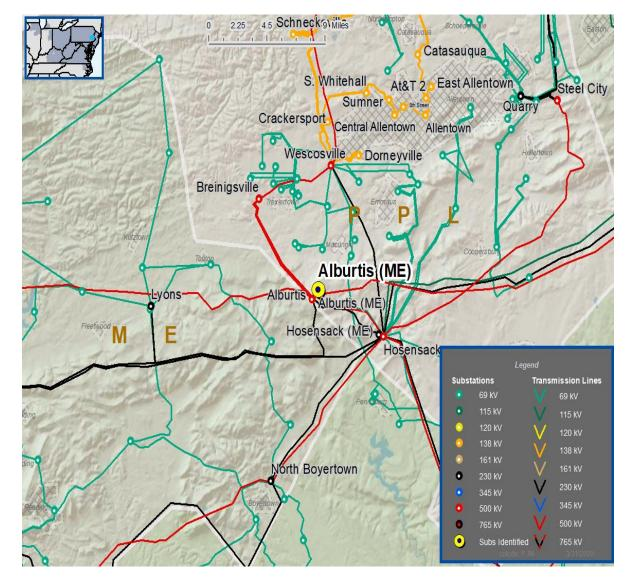
Specific Assumption Reference:

Add/Expand Bus Configuration

• Eliminate simultaneous outages to multiple networked elements

Problem Statement:

Current Alburtis configuration has two 230 kV lines and one 500/230 kV transformers connected to a straight bus. A bus outage or breaker failure would result in the loss of these three elements.





Met-Ed Transmission Zone M-3 Process Alburtis 230 kV Substation

Need Number: ME-2020-003

Process Stage: Submission of Supplemental Project for inclusion in the Local Plan 10/16/2020

Selected Solution:

Alburtis Substation

Convert the Alburtis 230 kV substation into a 3 breaker 230 kV ring • bus

Transmission Line Ratings:

Alburtis 500/230 kV transformer (substation conductor)

- Before Proposed Solution: 610/780 MVA (SN/SE) After Proposed Solution: 784/1122 MVA (SN/SE) •
- •

Estimated Project Cost: \$4M

Projected IS Date: 12/31/2021

Supplemental Project ID: s2302

Model: 2020 Series 2025 Summer RTEP 50/50

Alburtis 230 kV



Legend		
500 kV		
345 kV		
230 kV		
115 kV		
69 kV		
46 kV		
Other		
New		



Met-Ed Transmission Zone M-3 Process Jackson 230/115 #4 Transformer

Zions View 1.25 2.5 5 Miles LIGILIII Substations Transmission Lines Raintree 120 kV Smith Jct. Pleasureville 138 kV York Inc. 0 Harley-Davidson 500 kV Smith Street Mt Rose Subs Identified West Gate Jackson J.E. Baker Violet Hill Queen Street Hamilto Bair Menges Mills P.H. Glatfelter

Need Number: ME-2020-008

Process Stage: Submission of Supplemental Project for inclusion in the Local Plan 10/16/2020

Previously Presented:

Need Meeting 5/12/2020 Solution Meeting 7/07/2020

Project Driver:

Equipment Material Condition, Performance and Risk

Specific Assumption Reference:

Substation Condition Rebuild/Replacement

Problem Statement:

The Jackson 230/115 kV #4 transformer

- Transformer is 55 years old
- Experiencing nitrogen gas leaks
- Deteriorated bushings
- Obsolete parts
- Deteriorated gaskets and seals



Met-Ed Transmission Zone M-3 Process Jackson 230/115 #4 Transformer

Need Number: ME-2020-008

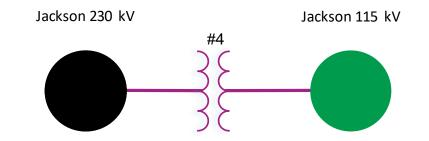
Process Stage: Submission of Supplemental Project for inclusion in the Local Plan 10/16/2020

Selected Solution:

Jackson Substation

Retire the Jackson 230/115 kV #4 transformer and remove from service

Supplemental Project ID: s2303 Projected IS Date: 12/31/2022 Model: 2020 Series 2025 Summer RTEP 50/50



	Legend
500 kV	
345 kV	
230 kV	
138 kV	
115 kV	
69 kV	
46 kV	
34.5 kV	
23 kV	
New	



Met-Ed Transmission Zone M-3 Process Carsonia – Lyons – North Boyertown 69 kV Line Rebuild



Process Stage: Submission of Supplemental Project for inclusion in the Local Plan 10/16/2020

Previously Presented: Need Meeting 07/31/2019 Solution Meeting 07/16/2020

Project Driver:

Equipment Material Condition, Performance and Risk

Specific Assumption Reference:

Line Condition Rebuild/Replacement

- Age/condition of wood pole transmission line structures
- Age/condition of steel tower or steel pole transmission line structures
- Age/condition of transmission line conductors

System Performance Projects

Substation/line equipment limits

Problem Statement:

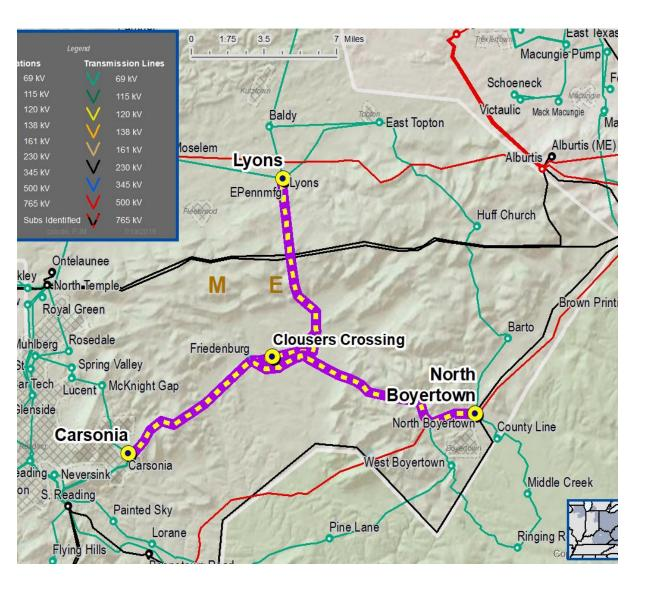
Carsonia – Lyons – North Boyertown 69 kV line is exhibiting deterioration.

- Total line distance is approximately 22.8 miles.
- 339 out of 447 structures failed inspection (76% failure rate).
- Failure reasons include age, woodpecker holes, bayonet pole, top rot.

Thermal loading on the Clousers Crossing – North Boyertown 69 kV section is ~105% of the SE rating for the N-1-1 loss of the East Topton – Huffs Church 69 kV line section (bus 204829 to bus 20867) & North Boyertown 230-69 kV transformer (ME-P1-2-230-003) (2018 RTEP Model – 2023 Summer)

Transmission line ratings are limited by terminal equipment

- Lyons Lyons tap 69 kV line (line relaying)
- Existing line rating: 167/167 MVA (SN/SE)
- Existing conductor rating: 218/251 MVA (SN/SE)





Met-Ed Transmission Zone M-3 Process Carsonia – Lyons – North Boyertown 69 kV Line Rebuild

Need Number: ME-2019-040

Process Stage: Submission of Supplemental Project for inclusion in the Local Plan 10/16/2020

Selected Solution:

Rebuild and reconductor Carsonia – Lyons – North Boyertown 69 kV line (s2310.1)

Carsonia 69 kV Substation (s2310.2)

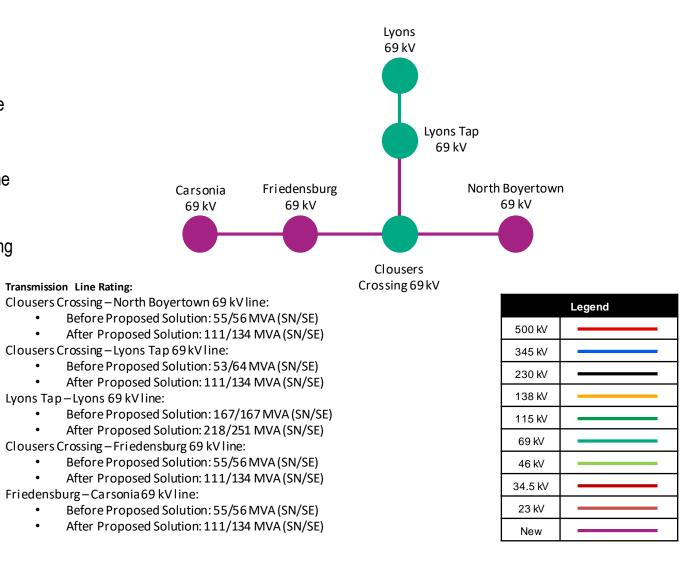
- Replace disconnect switches, substation conductor, and line relaying *Friedensburg 69 kV Substation* (s2310.3)
- Replace disconnect switches and substation conductor North Boyertown 69 kV Substation (s2310.4)
- Replace circuit breaker and disconnect switches

Estimated Project Cost: \$26.4 M

Projected IS Date: 12/31/2025

Supplemental Project ID: s2310.1 s2310.2 s2310.3 s2310.4

Model: 2020 RTEP model for 2025 Summer (50/50





Met-Ed Transmission Zone M-3 Process Lucent – Muhlenberg 69 kV Terminal Upgrades

Ontelaunee 0 Berkley North Tem River View to Royal Green Rosedale Muhlberg Muhlberg Spring Valley Outer St Lucent Cucent McKnight Gap Car Tech Glenside Berkshire Mall State Hill-Carsonia omissing West Reading Laurel Pipeline Neversink Shillington ions Transmission Lines park S. Reading 69 kV 69 kV Painted Sky 120 kV 138 kV Lorane 161 kV 161 kV Flying Hills 230 kV Boonetown Road Pioneer Cro 230 kV 345 kV Birds 500 kV 500 kV damstown 4 Miles Birds Subs Identified Copyright:(c) 2

Need Number: ME-2019-041

Process Stage: Submission of Supplemental Project for inclusion in the Local Plan 10/16/2020

Previously Presented:

Need Meeting 07/31/2019 Solution Meeting 07/16/2020

Project Driver: Equipment Material Condition, Performance and Risk

Specific Assumption Reference:

System Condition Projects

- Substation Condition Rebuild/Replacement System Performance Projects
- Substation/line equipment limits

Problem Statement:

Lucent- Muhlenberg 69 kV line - Terminal equipment has an increased risk of failure (circuit breaker, disconnect switches, line relaying) due to obsolescence of equipment. Limited spare parts are available.

- Circuit breakers are 50+ years old with Type U bushings and have a history of oil leaks
- Lucent disconnect switch has bad contacts
- Line relays have a history of overtripping

Transmission line rating is limited by terminal equipment

Lucent- Spring Valley 69 kV line (substation conductor, disconnect switches)

- Existing line rating: 71/91 MVA (SN/SE)
- Existing conductor rating: 111/134 MVA (SN/SE)

Spring Valley - MG Tap 69 kV line (substation conductor, disconnect switches)

- Existing line rating: 82/103 MVA (SN/SE)
- Existing conductor rating: 111/134 MVA (SN/SE)
- MG Tap Muhlenberg 69 kV line (substation conductor, disconnect switches)
- Existing line rating: 71/91 MVA (SN/SE)
- Existing conductor rating: 111/134 MVA (SN/SE)



Met-Ed Transmission Zone M-3 Process Lucent – Muhlenberg 69 kV Terminal Upgrades

Need Number: ME-2019-041

Process Stage: Submission of Supplemental Project for inclusion in the Local Plan 10/16/2020

Proposed Solution:

Lucent 69 kV Substation

Replace circuit breaker, disconnect switches, substation conductor, and line relaying

Spring Valley 69 kV Substation

- Replace disconnect switches and substation conductor
- MG Tap

Replace disconnect switches

Muhlenberg 69 kV Substation

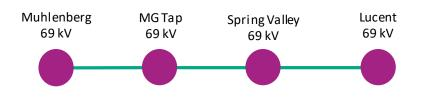
Replace circuit breaker, disconnect switches, substation conductor, and line relaying

Estimated Project Cost: \$2M

Projected In-Service: 11/12/2021

Supplemental Project ID: s2311

Model: 2020 RTEP model for 2025 Summer (50/50)



Transmission Line Rating:

Lucent – Spring Valley 69 kV line:

• Before Proposed Solution: 71/91 MVA (SN/SE)

• After Proposed Solution: 111/134 MVA (SN/SE) Spring Valley – MG Tap 69 kV line:

• Before Proposed Solution: 82/103 MVA (SN/SE)

After Proposed Solution: 111/134 MVA (SN/SE)

MG Tap – Muhlenberg 69 kV line:

- Before Proposed Solution: 71/91 MVA (SN/SE)
- After Proposed Solution: 111/134 MVA (SN/SE)

	Legend
500 kV	
345 kV	
230 kV	
138 kV	
115 kV	
69 kV	
46 kV	
34.5 kV	
23 kV	
New	

Questions?



Revision History

3/20/2020 – V1 – Original version posted to pjm.com. Included S2170, S2171, S2172, S2173, S2174 and S2175 10/16/2020 – V2 - Added local plan for s2301, s2302, s2303, s2310, and s2311